# **Investor Presentation**

### Q3-2021

Robin Fleming – Group CEO BSP Financial Group Limited [ARBN: 649 704 656, Incorporated in Papua New Guinea]





Our Bank.

**Our People** 

### **Disclaimer**

#### NOT FOR PUBLICATION OR DISTRIBUTION, DIRECTLY OR INDIRECTLY, IN OR INTO THE UNITED STATES

This presentation has been prepared and issued by BSP Financial Group Limited (the "Company"), and may not be reproduced in whole or in part, nor may any of its contents be disclosed to any other person without the prior written consent of the Company.

This presentation is provided by the Company for general information purposes only, without taking into account any recipient's personal objectives, financial situation or needs. It should not form the basis of or be relied on by the recipient in considering the merits of any particular transaction and does not purport to contain all of the information that an interested party may desire. It is not an offer to buy or sell, or a solicitation to invest in or refrain from investing in, any securities or other investment product. This presentation has not been filed, lodged, registered, reviewed or approved by any regulatory authority in any jurisdiction and recipients of this presentation should keep themselves informed of, and comply with and observe, all applicable legal and regulatory requirements. The distribution of this presentation (including an electronic copy) in certain jurisdictions may be restricted by law and, accordingly, recipients of this presentation represent that they are able to receive this presentation constitutes investment, legal, tax, accounting or other advice. The recipient should consider its own financial situation, objectives and needs, and conduct its own independent investigation and assessments of the contents of this presentation, including obtaining investment, legal, tax, accounting and other advice as it considers necessary or appropriate. Any costs incurred by recipients in making such investigations and assessments, etc. are not the responsibility of the Company or any of its advisers, directors, employees or agents.

The Company also reserves the right to terminate, at any time, further participation in the investigation and proposed process by any party, to modify any of the rules or procedures set forth herein or any other procedures without prior notice or assigning any reason therefore or to terminate the process contemplated hereby. The Company reserves the right to take any action, whether in or out of the ordinary course of business, which the Company in its sole discretion deems necessary or prudent in the conduct of its business or the process contemplated by this presentation.

This presentation has been prepared on the basis of publicly available information and does not purport to be all-inclusive or to contain all of the information that may be relevant to the presentation. Neither the delivery or supply of this presentation (or any part thereof) nor the provision of information referred to herein or provided in connection with the evaluation of the Company by interested parties shall, under any circumstances, (a) constitute a representation or give rise to any implication, that there has been no change in the affairs, business or financial position of the Company or any of its subsidiaries, associated companies or affiliates or in the information herein since the date hereof or the date on which this presentation has been provided or delivered or (b) provide a basis of any credit or other evaluations and should not be considered as a recommendation by the Company that any recipient of the presentation or such other document or information contemplated herein should proceed with a further investigation of the Company or enter into any transaction with the Company or any person in relation to the Company. Neither the Company nor any other person are under any obligation to update or correct this presentation.

Any diagrams, charts, graphs and tables appearing in this presentation are illustrative only and may not be drawn to scale.

Our Bank. Our People.

The Company and its related bodies corporate and other affiliates, and their respective officers, employees, advisors, representatives, consultants and agents ("Relevant Parties") make no representation or warranty, expressed or implied, as to, and no reliance should be placed on, the fairness, accuracy, completeness, timeliness or reliability of the contents of this presentation or any other written or oral communication transmitted or made available to any interested party, whether as to the past or future. To the maximum extent permitted by law, none of the Relevant Parties accept any liability (including, without limitation, any liability arising from fault of negligence on the part of any of them) for any loss whatsoever arising from the use of this presentation or its contents or otherwise arising in connection with it or as a result of any omission, inadequacy or inaccuracy herein. Only those representations and warranties that are provided in a definitive agreement when, and if, it is executed, and subject to such limitations as may be provided in such agreement shall have any legal effect.

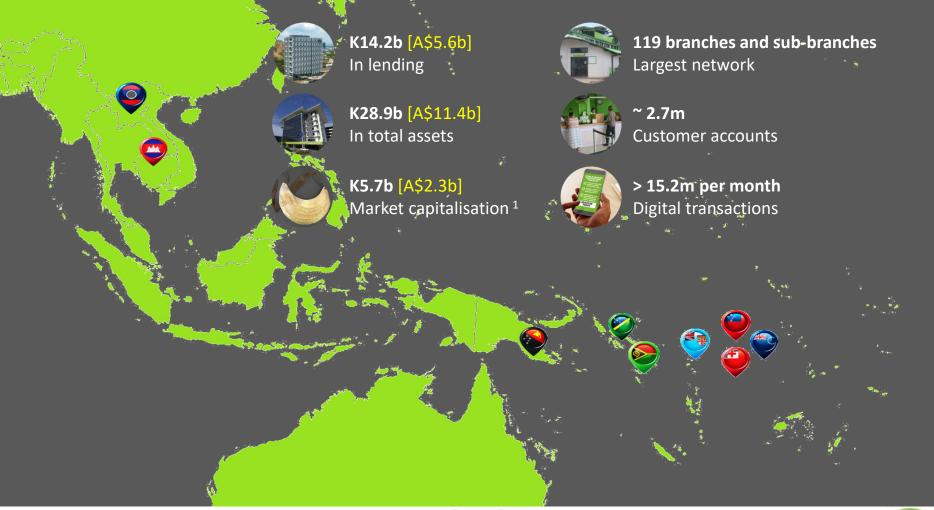
This presentation may contain forward-looking statements, forecasts, estimates and projections ("Forward Statements"). No independent third party has reviewed the reasonableness of any such statements or assumptions. None of the Relevant Parties represents or warrants that such Forward Statements will be achieved or will prove to be correct. Actual future results and operations are subject to significant business, economic and competitive uncertainties and contingencies, many of which are beyond the control of the Company, and could vary materially from the Forward Statements. Similarly, no representation or warranty is made that the assumptions on which the Forward Statements are based may be reasonable. This presentation contains certain non-IFRS measures that the Company believes are relevant and appropriate to understanding its business. No audit, review or verification has been undertaken by an independent third party of the assumptions, data, historical results, calculations and forecasts presented. Past performance is no guarantee of future performance.

The recipient acknowledges that no person is intended to act or be responsible as a fiduciary to the recipient, its management, stockholders, creditors or any other person. By accepting and providing this presentation, the recipient expressly disclaims any fiduciary relationship with any person and agrees that the recipient is responsible for making its own independent judgements with respect to any transaction and any other matters regarding this presentation.

The Company is not authorised under the Banking Act 1959 (Cth) (the "Banking Act") and is not supervised by the Australian Prudential Regulation Authority. The Company's products are not covered by the depositor protection provisions in section 13A of the Banking Act and will not be covered by the financial claims scheme under Division 2AA of the Banking Act.

## **South Pacific market leader**

We service more customers than any other South Pacific bank ... via our market leading distribution network.



Q3

21

<sup>1</sup> Based on PNGX share price and exchange rate as at 30 September 2021, of K12.30 and 0.3957

### Q3-2021 results overview

Our Bank. Our People.

Strong Q3 results driven by improving economic conditions and cost containment.

	YTD	Q3-21	Q2-21 vs Q3-21
Profit [NPAT, Km]	698	249	+ 1.2%
Cost-to-income ratio [%]	38.2	37.7	+ 74bps
Earnings per share [toea]	149.6	214.4 <sup>1</sup>	+ 1.6%
Market capitalisation [Kb]	5.7		+ 2.1%
Total assets [Kb]	28.9		- 0.1%
Capital adequacy ratio [%]	23.4		+ 43bps

Q3

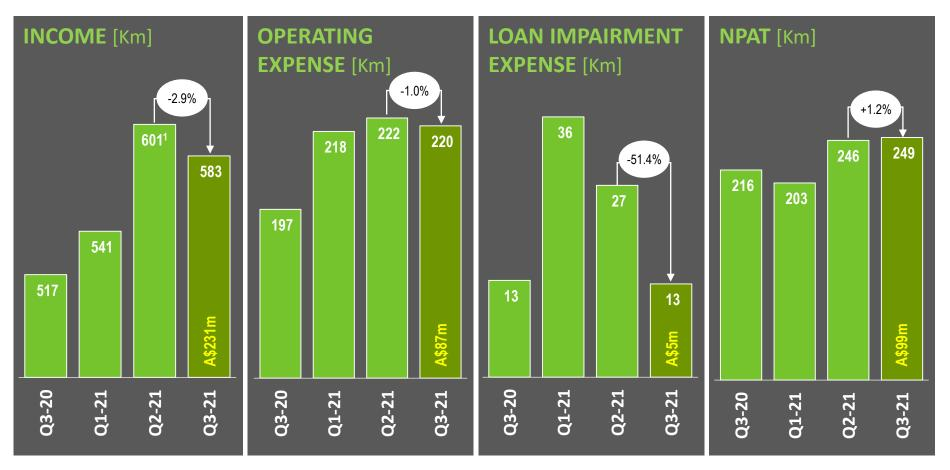
21

4

<sup>1</sup> Annualised

### **Group NPAT trends**

Reduction in both operating costs and lower loan impairments as loan growth slows, more than offset lower income ... resulting in a 1.2% increase in NPAT.




Q3

21

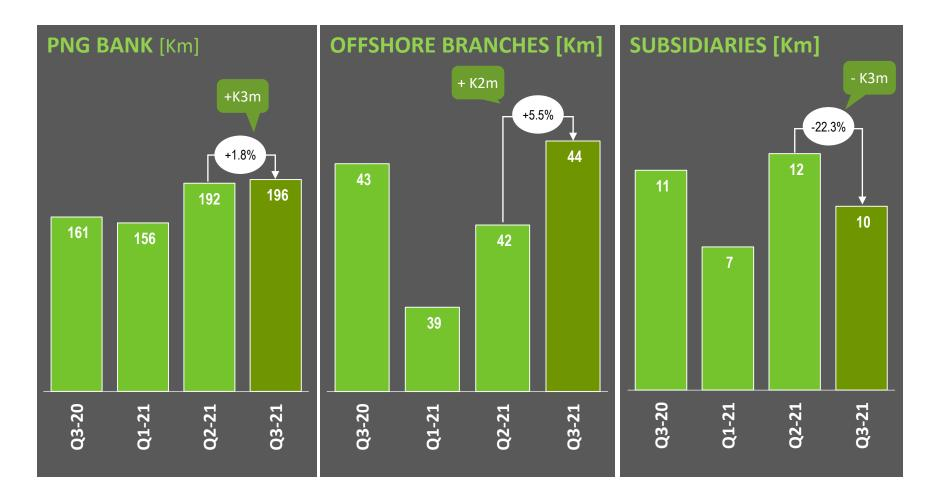
5

<sup>1</sup>Q2-21 includes increase In interest income from long standing impaired asset recoveries



## **NPAT contribution by business**

Growth in OSBs and PNG Bank were responsible for the overall uplift in Group NPAT. OSB contribution has returned to pre-COVID levels.



Q3

21

# **Underlying performance driver trends**

Negative overall loan growth in Q3-2021, with total system lending contracting in most countries.



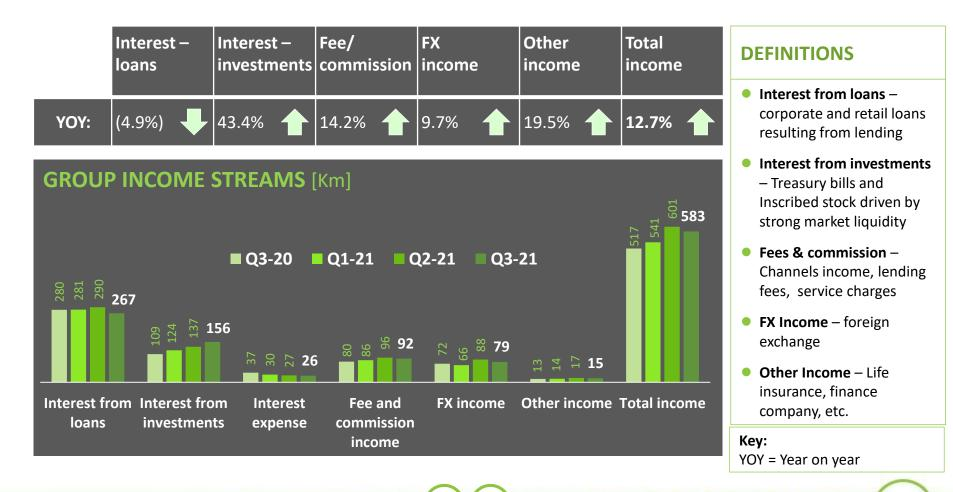
### **Key ratios**

Key ratios remain robust ... with improving market conditions and reduced expenses driving ROE growth



### **Income stream trends**

A reduction in recoveries contributed to the reduction in loan interest income in Q3-2021. Nevertheless, the Group's overall income remains relatively robust.




**Q3** 

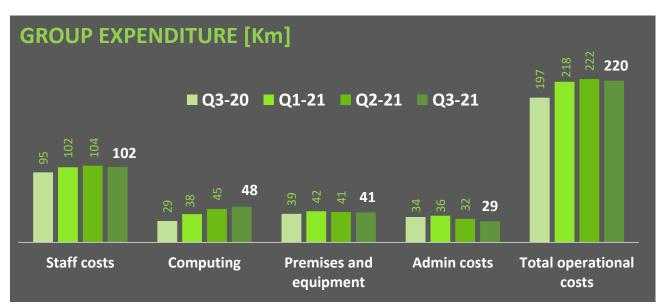
21

9

## **Expenditure trends**

Increases in computing costs were offset by lower costs in other categories ... resulting in an overall expenditure reduction in Q3-2021, when compared to the prior quarter.





Our Bank. Our People.

#### **DEFINITIONS**

- Staff Costs additional FTEs in retail, AML and technology
- Computing Costs software maintenance, licenses, data links, amortisation and commencement of capitalisation of the new core banking system
- Admin Costs marketing, communications
- Premises costs buildings, depreciation, generators, electricity

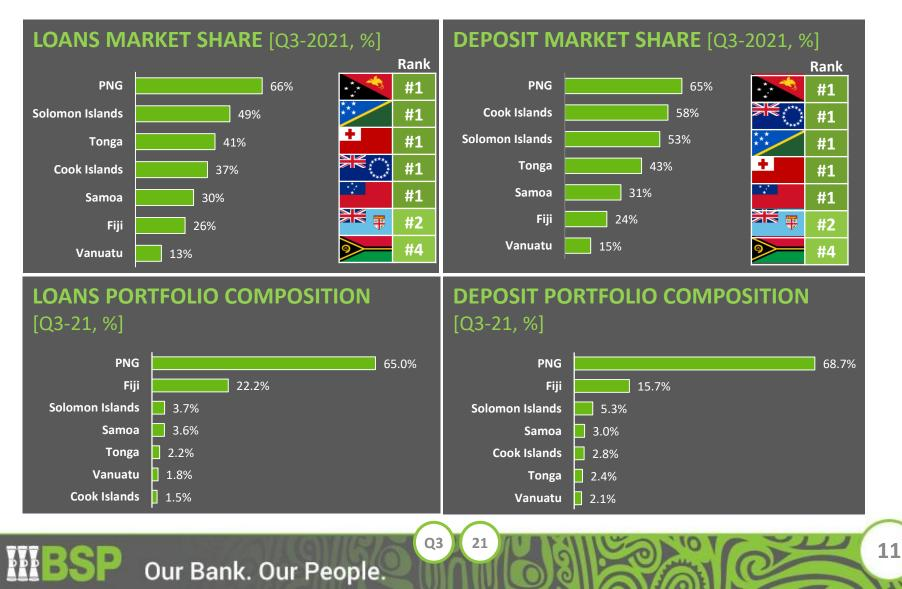
**Key:** YOY = year on year

21

Q3

# Market position and portfolio composition

BSP is #1 in lending and deposits in five countries. Our loan and deposit portfolios are predominantly PNG domiciled.



## **Channel network**

#1 Rank

BSP has the largest channel network in the South Pacific region ... and continues investing to improve customer service levels across the Group.



### Recent and future planned investments:

- Kerema branch reopened on 9-Sep 2021.
- BSP will be expanding its Arawa branch in the Autonomous Region of Bougainville to cater for its growing customers.
- BSP is actively working to open new banking centres in Eriku, Lae and MtHagen to improve service levels for BSP's growing customer numbers.



BSP Kerema reopens doors to the Gulf People

**Q3** 

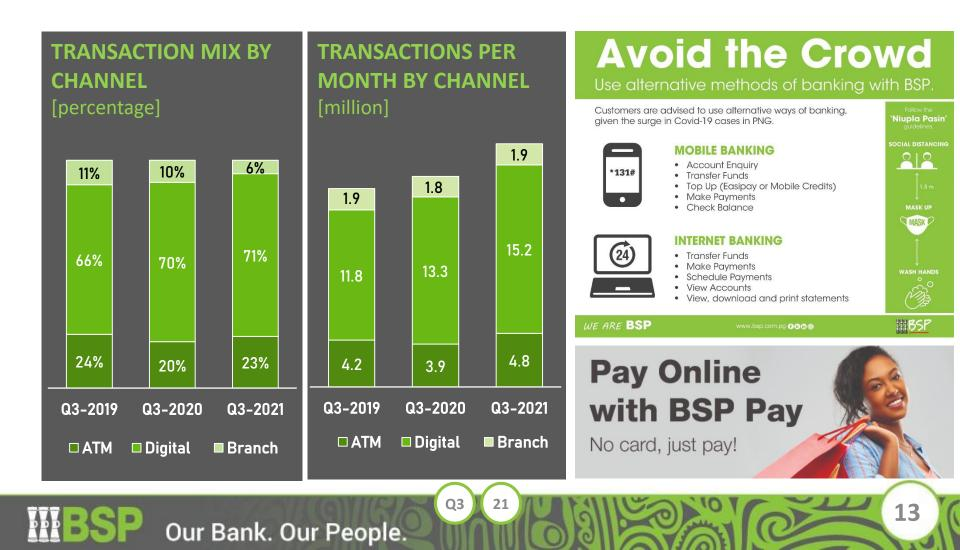
21



BSP Agents delivering basic banking for West New Britain on 14-Oct 21

# **Channel growth trends**

Increasing adoption of digital channels ... with average digital transactions per month increasing by 1.9 million in the past 12 months to 15.2 million.



### **Key achievements in Q3-21**



#### BSP PAY

BSP Pay is a domestic online payment solution launched in Q2 2021. There is merchant interest and 9 merchants now offer BSP Pay as an alternative payment option upon for payment.

Jungle Online	Tapioca Delight	RH Trading
PAU	Soul2URFeet	Shop Smart PNG
Go Food PNG	Sola PayGo	Market Wheels



### **MOBILE MERCHANTS**

As of Q3, 2021 BSP has registered over 225 Mobile Merchants making ease of doing business for businesses



### SCHOOL FEE MERCHANTS

As of Q3, 2021 BSP has registered over 330 Schools on Mobile Banking offering customers ease of school fee payments

### **BSP FINANCIAL GROUP LTD REBRANDING**

With the Bank transforming in recent years – delivering customer focused changes and expanding footprints – it was only right to refresh our brand.

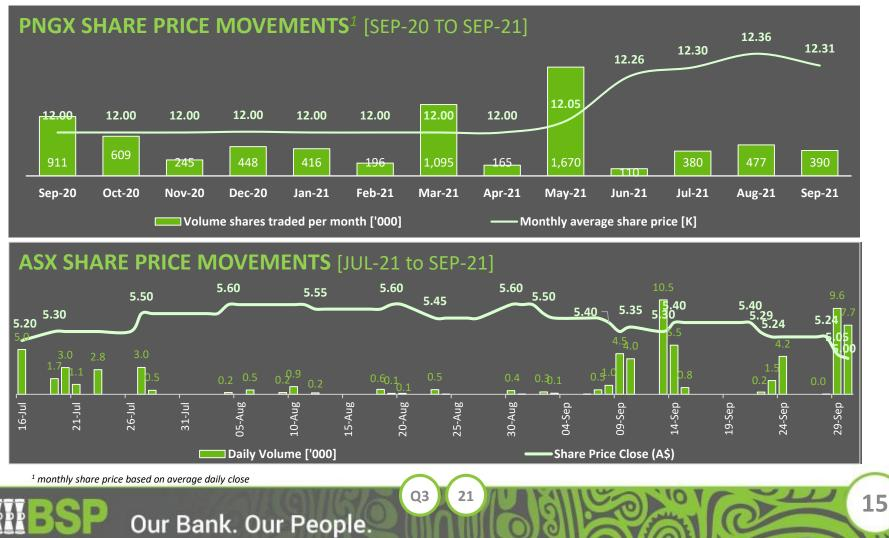
The logo refresh comes as part of a larger brand identity change and strategy transformation, and has been unveiled alongside a new tagline "**Our Bank. Our People**" from what it was "**We are You. We are BSP**", crafted to drive loyalty and build the banks reputation as a creative and innovative financial organisation in countries and communities, we operate in.



# **Share price trends**

BSP's PNGX share price increased by ~ 3% over the past 12 months, whereas its ASX share price softened [-9%] in September ... due in part to going ex-dividend and the overall decline in the Australian share market.

BSP's 30-Sep ASX price of A\$5.00 [K12.64], is currently trading at a premium to its PNGX price [K12.31].



# **Top 10 Shareholders**

BSP's Top 10 shareholders represent 83.1% of total issued shares as at Sept-2021

Q3


21

### TOP 10 SHAREOLDERS [Sept-2021]

Rank	Name	% Held
1	Kumul Consolidated Holdings Ltd	18.2%
2	Nambawan Super Ltd	11.6%
3	Petroleum Resources Kutubu Ltd	9.9%
4	National Superannuation Fund Ltd	9.7%
5	Fiji National Provident Fund	8.7%
6	Credit Corporation (PNG) Ltd	7.2%
7	Motor Vehicles Insurance Ltd	6.7%
8	PNG Sustainable Development Program Ltd	5.0%
9	Teachers Savings and Loans Society	3.3%
10	Comrade Trustee Services Ltd	2.7%



### **Closing comments**



17

## Conclusion

- Profitability levels maintained at K249m in Q3-21, despite ongoing COVID-19 impacts
  ... with YTD Group NPAT of K698m, compared to K598m last year [+K100m, or 16.7%]
- Growth in OSBs and PNG Bank were responsible for the overall uplift in Group NPAT
- BSP Group has maintained a positive trend in key performance ratios in Q3-2021
  - Cost to income increasing slightly to 37.7%, but remains in-line with recent levels
  - Capital adequacy increasing to 23.4% ... well above BPNG's 12% requirement
  - ROE increasing to 29%
- BSP is #1 in lending and deposits in five of its seven countries ... with the South Pacific's leading channel network

Q3

21

18

Interim dividend of K182m [K0.39 per share] paid on 18-Oct-21

