

### SHAREHOLDER PRESENTATION

2020 Full Year Results

Group CEO – Robin Fleming



2021

### South Pacific market leader




We continue to grow and build scale enhancing our market leadership position.



#### Diversification



BSP provides banking, asset finance, life insurance, funds management and corporate advisory services across the South Pacific and South East Asia. We continue to explore both organic and inorganic growth opportunities within our chosen markets and service lines ... in order to mitigate market risks.



### 2020 results



A resilient performance in 2020, giving regard to the significant COVID-19 pandemic related challenges faced by the business in every country.

	2020	2020 vs 2019
• Profit [NPAT, Km]	806	- 9.5%
<ul><li>Net assets [Kb]</li></ul>	3.4	+ 10.2%
<ul><li>Cost-to-income ratio [%]</li></ul>	37.4	- 33bps
<ul><li>Capital adequacy ratio [%]</li></ul>	23.2	+ 132bps
<ul><li>Earnings per share [toea]</li></ul>	172.6	- 9.44%
<ul><li>Dividend per share [toea]</li></ul>	122	- 12.2%
<ul><li>Market capitalisation [Kb]</li></ul>	5.6	+ 2.0%

## **Group NPAT**



NPAT decreased by K84m [9.5%] ... as the global pandemic triggered an inevitable year on year increase of K102m in loan impairment expenses.

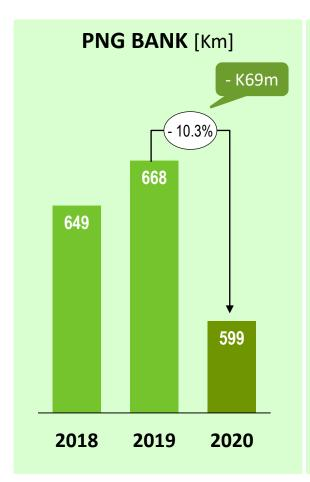


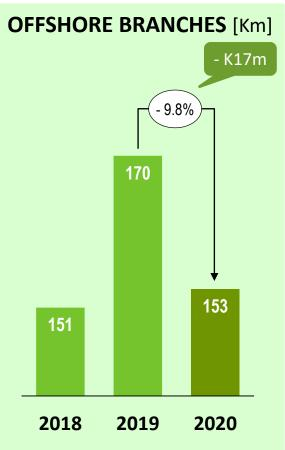


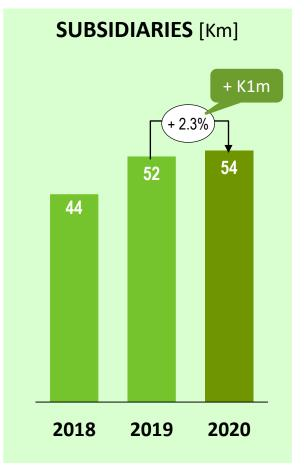
## NPAT by division



PNG and the OSB's remained resilient despite the unprecedented economic downturn in the Pacific sub-region.









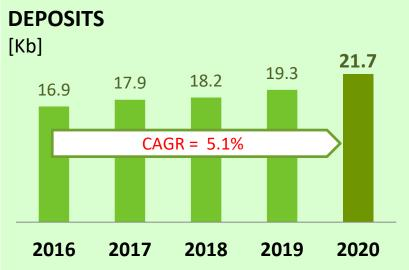
# Group financial KPI's

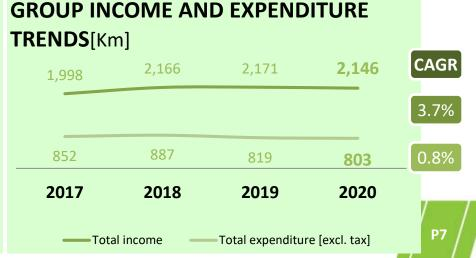


BSP continues to grow its loans, assets and deposits ... validating the underlying strength of the business.





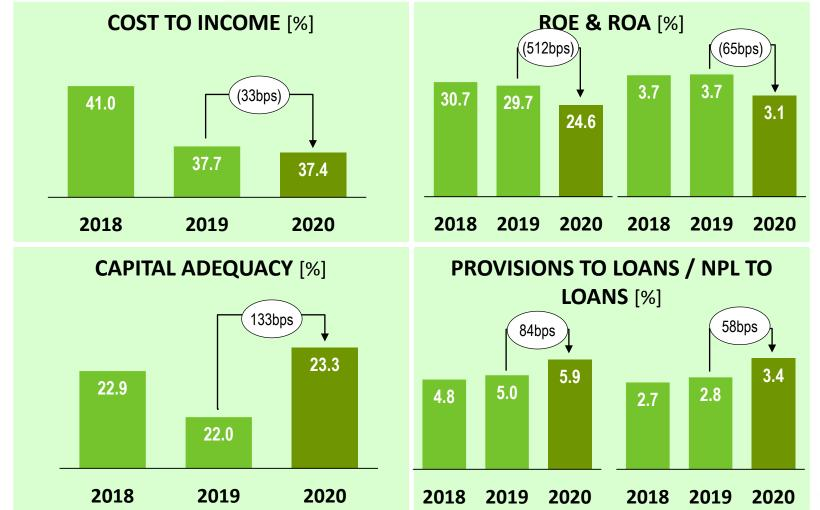




## **Key ratios**



BSP Group has maintained strong results across all key performance ratios ... with increased provisioning levels reflecting a change in risk profile of lending customers on the back of contracting GDP.



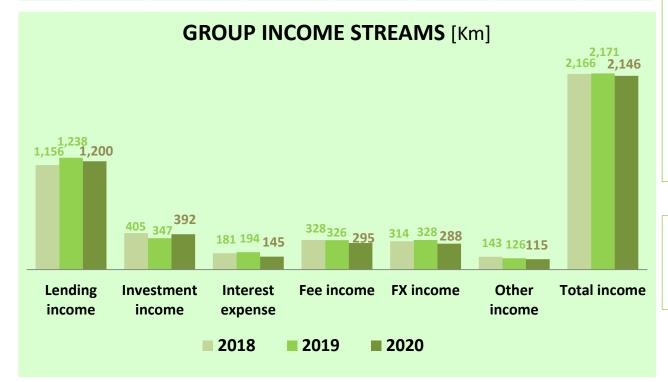


#### Income stream trends



Total income reduced by -1.2% ... largely due to the impact of PNG Bank ILR reduction by 1% on 1st April 2020, partially offset by lower cost of funds and increased investment income.

		Investment income		Fee income		Other income	Total income
YOY:	(3.1%)	12.9%	(25.3%)	(9.5%)	(12.1%)	(8.3%)	(1.2%)
CAGR	1.2%	(1.1%)	(7.1%)	(3.5%)	(2.8%)	(7.0%)	(0.3%)



#### **KFY DRIVERS**

- Lending income income from loans & advances, before deducting interest expense.
- Investment income income from fixed interest securities.
- Fees income Lending and transactional fees.
- FX Income gains/losses from foreign currency dealings.
- Other Income rent, commission, etc.

#### Key:

CAGR = Compound annual growth rate [3 years]
YOY = year on year

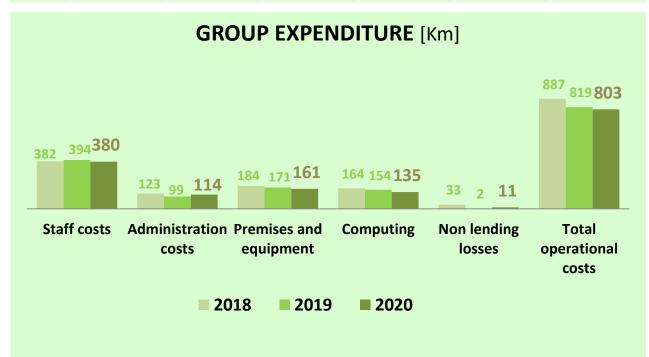


## Expenditure trends



Total operational costs decreased by 2.0% with strong cost containment measures across all businesses to mitigate the impact of income reductions.

	Staff costs	Admin costs	Premises/ Computing cost		NLL	Total operating costs	
YOY:	(3.3%)	15.2%	(5.6%)	(11.9%`	392.5%	(2.0%)	
CAGR	(0.2%)	(2.6%)	(4.2%)	(6.3%)	(30.0%)	(3.3%)	



#### **KEY DRIVERS**

- Staff Costs salaries, training, additional staff, staff rentals
- Admin Costs marketing, Telco, VAT
- Premises costs buildings, depreciation, generators, electricity
- Computing Costs software maintenance, licenses, data links

Note – COVID-19 implications on domestic and international travel restricted training and some core banking activities

#### Key:


CAGR = Compound annual growth rate [3 years]
YOY = year on year

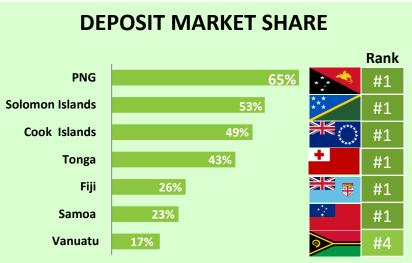


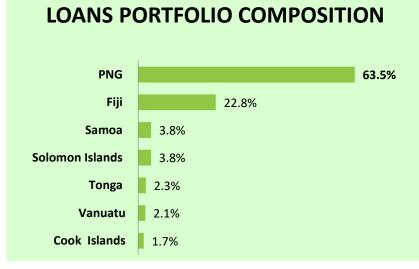
## Market strength

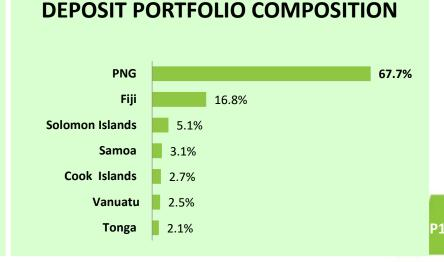


BSP is #1 in lending in 6 countries ... and #1 in deposits in 6 markets.





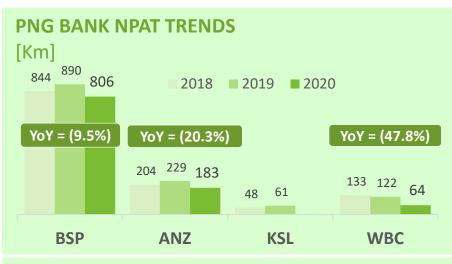




## Competitor trends



BSP continues to deliver superior value to its customers and shareholders.









### Channel investment



Continued channel investment to improve customer service levels across the BSP Group.

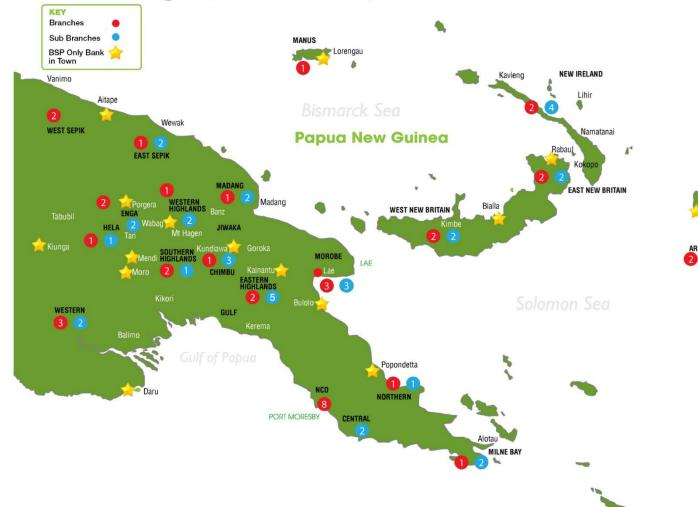
		PNG	Fiji	Sol Is.	Sam ★  *  *  *  *  *  *  *  *  *  *  *  *	Cook Is.		Ton
	Total	* *	W D			**************************************		
Branches	83	46	16	8	5	2	4	2
Sub Branches	40	38	0	0	0	0	0	2
ATMS	554	319	121	34	26	13	27	14
EFTPOS	11,033	6,879	2,126	297	448	449	426	408
Agent	458	295	44	7	39	10	32	31

### PNG branch network



BSP remains committed to reaching unbanked Papua New Guineans and drive active participation in financial inclusion.

#### **BSP Geographical Footprint**

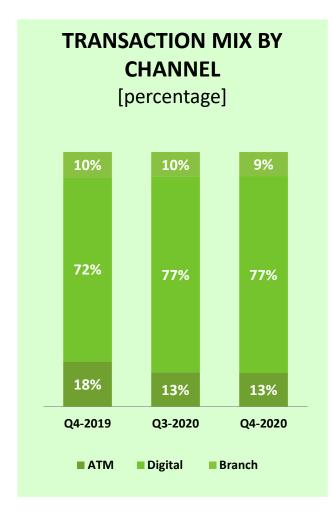


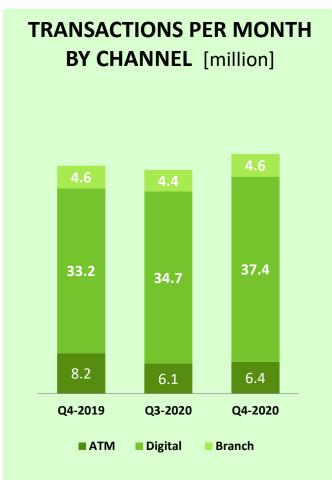


## Group channel growth trends



Customer transactions were via digital channels [77%] in Q4-20, ... an annual increase of +13%. We average  $\sim 12.5$ m digital transactions per month ... most [64%] via mobile phones.









## Digital Insights



BSP continues to enhance access to banking services for businesses and customers through alternative contactless payments. Accordingly BSP's Top Three [3] performing Channels are Mobile Banking, ATM and EFTPOS.



#### Mobile Banking \*131#

Top 5 services:

- Balance Enquiry
- Payments Mobile, Electricity
- Mini Statement
- P2P Transfers
- Ticket Payment



#### ATM & PoS

Top 5 ATM and Eftpos services:

- Purchase & Cash Out
- Touch & Go Contactless
- Cash Withdrawal
- Balance EnquiryMini Statement



#### Online Payments (IPG)

eCommerce Merchants

- 24 Micro & SME
- 5 Corporate
- Government (in progress)

NEW Features on Mobile Banking \*131#



BSP Mobile Merchant Fee-free payment channel



BSP School Fee Payments Affordable convenience

COMING SOON - April 2021





**BSP Pay** Enables customers within PNG only to make online payment on the internet using a unique Customer BSP ID and registered mobile number.

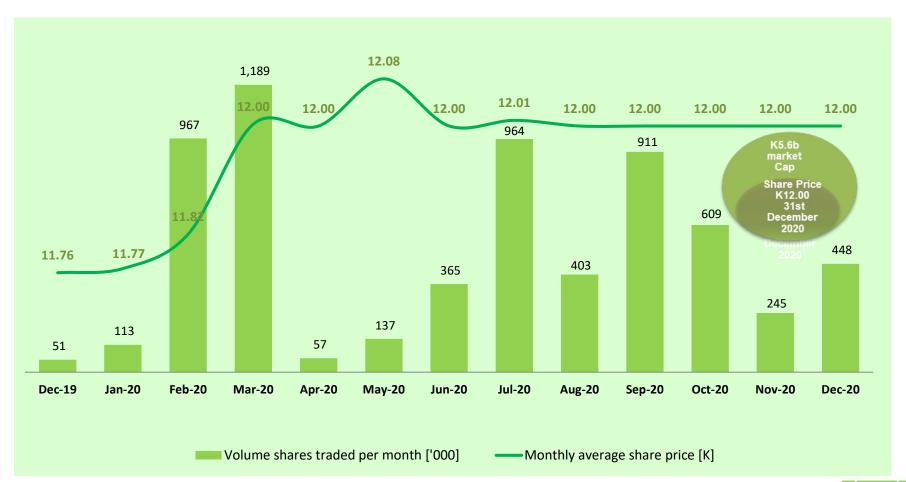




### **Share Price**



Dividend yield of 11.17% based on K12.00 share price ... and market capitalization of K5.61b.



## COVID-19 strategic response



- Supported BPNG's rate reduction request, whereby BSP PNG's indicator Lending Rate [ILR] was reduced by 100bps [1.0%] on 1 April 2020
  - This has come at some cost to BSP ... ~ K7m per month. Further, BSP is the only bank to pass on the full 1.0% reduction to all variable rate products and BSP's ILR remains well below other banks
- Partnering with the PNG Government to support PNG's small businesses ... on 20-Oct, BSP received K100m appropriated under the PNG Government's SME Support Program, with 118 applications processed, K20m approved and K16m advanced to date.
- All branches remained open through the COVID-19 shutdowns
- BSP provided loan repayment deferral packages of between three and six months [depending on country] for business and individuals directly affected by COVID-19
- The COVID-19 pandemic accelerated a number of our digital solutions
  - Customer Self Service App allows customers to apply for a Personal Loan via their smartphone
  - BSP Pay the first to market solution in Papua New Guinea that enables BSP Customers to pay using two-factor authentication
  - Mobile school fee payments service offering

#### Conclusion



- Group NPAT of K806m in 2020, which is 9.5% below our 2019 record of K890m ... largely as a consequence of COVID-19 impacts
- Total Assets up 12.3% and Loans up 3.0%
- Cost to income stable at 37.4% ... 37.7% in 2019
- Capital adequacy steady at 23.3%, still well above BPNG requirement of 12%
- Loan provision increased to 5.9%, NPL up to 3.4%
- Dividend Yield at 11.17% ... based on share price @ K12.00
- Increasing profit contribution from OSBs and SUBs
- Overall a sound performance in 2020, which is something we should all be proud of achieving, given the challenges arising from COVID-19

